VOTER GUIDE

Election Commission of India

Systematic Voters' Education & Electoral Participation (SVEEP)



TOWARDS A COVID-SAFE ELECTION





SAFE ELECTIONS DURING COVID-19

Masks, Face shields and Gloves







Thermal Scanning of all persons



Sanitizer, soap and water





Social distancing



Token system to avoid queues



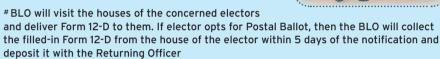
Optional Postal Ballot facility



Following categories can fill form 12-D & avail the facility of voting through postal ballot:

- 1. Senior Citizen (Above 80 years of age) #
- 2. Persons with Disabilities (PwDs) marked in the Electoral Roll #
- 3. COVID-19 Positive/Suspected persons##

On acceptance of Postal Ballot application, the elector only votes through Postal Ballot and cannot vote at the Polling Station on poll day



** Electors under home/institutional quarantine can submit Form 12-D to their Returning Officer within 5 days of election notification. Form should be accompanied by quarantine certificate from competent authority (State Government appointed)



Fewer electors will be allotted per Polling Station and poll timings extended by one hour.

7am to 6pm*

<1000 electors

* LWE affected areas have different timing

Remember: Mask, Sanitiser, Social Distancing







ON POLL DAY

Holiday is declared on the day of poll







Locate your polling station at:

- voterportal.eci.gov.in
- SMS to 1950:

ECIPS <space> <EPIC No>

Voter Helpline App



Carry anyone of the approved Identity Card and Voter slip* to Polling Station

POLL DAY SAFETY GUIDELINES

If temperature is above set norms in two readings, then the elector will be given token/certificate to come and vote at last hour of poll, adhering to COVID-19 preventive measures.



Wear your mask, gloves and sanitize your hands

* Voter slip can be generated using Voter Helpline App



††前もます NO VOTER TO BE LEFT BEHIND

6

CASTING YOUR VALUABLE VOTE

Voter stands in queue maintaining physical distance

Glove will be provided to the voter

checks your name on voter list and your ID proof. Voter to lower facemask for identification



2nd Polling officer marks finger nail with indelible ink, gives a slip and takes your signature

3rd Polling officer takes the slip and checks the mark on your finger nail Voter presses button against chosen candidate to vote on the Electronic Voting Machine (EVM); a red light glows with a beep sound. Voter can check the printed paper slip through glass on VVPAT window







None Of The Above (NOTA) available as the last option



3 Remember: Mask, Sanitiser, Social Distancing







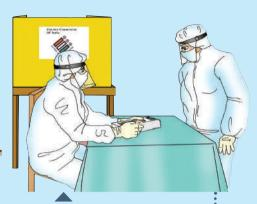




Single voter inside **Polling Station** wearing PPE kit



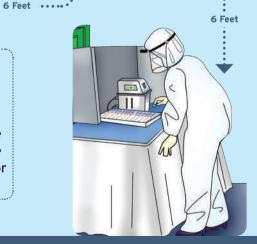
•••• 6 Feet •••



After voting on EVM-VVPAT, voter disposes the used glove in a dustbin and sanitizes hands before exit from Polling Station



Electors with COVID-19 related symptoms will vote in the last hour of poll. Everyone in the Polling Booth will be provided PPE kits for their safety.



NO VOTER TO BE LEFT BEHIND

HOW TO CAST YOUR VOTE USING EVM - VVPAT



ENTER THE BOOTH

The Presiding Officer will enable the ballot Unit while you enter the polling compartment



Press the Blue
Button on the Ballot
Unit against the name /
symbol of candidate of
your choice





SEE THE LIGHT

The red light against the name/ symbol of candidate chosen will glow



NOTE:

If you do not see the ballot slip and hear the loud beep contact the Presiding officer

VERIFY YOUR VOTE

The VVPAT will display a ballot slip containing Serial Number, Name and Symbol of the chosen Candidate

5 Remember: Mask, Sanitiser, Social Distancing







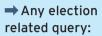
IMPORTANT INFORMATION FOR VOTERS

→ Search your name on voter list:



- Visit Website:voterportal.eci.gov.inceo .nic.in
- SMS to 1950:
- ECI <space> <EPIC No>
- Use Voter Helpline App

To vote you should have your name in the voter list.



Call Helpline 1950



- → Locate your polling station:
 - Visit voterportal.eci.gov.in
 - SMS to 1950:
- ECIPS <space> <EPIC No>
- Use Voter Helpline App

- → Check list of contesting candidates:
- Use Voter Helpline App



- Call 1950
- Contact BLO







- → Know Your BLO:
- Name of BLO:

XXXXXXXXXXXXXXXXXX

- Contact No of BLO:
- XXXXXXXXXXXXXXXXXX
- SMS to 1950:

ECICONTACT <space> <EPIC No>

「††バド&ザド|NO VOTER TO BE LEFT BEHIND)



APPROVED IDENTITY DOCUMENTS

Voter ID Card (EPIC)

Aadhar Card

MNREGA Job Card

PAN Card

Passbook

Issued by Bank/Post Office with photo

Health Insurance Smart Card Issued under the scheme of Ministry of Labour

Driving License

Passport

Service Identity Card

With photograph issued to employees by Central/State Govt./PSUs/ Public **Limited Companies**

Smart Card

Issued by RGI under NPR

Pension Document

With photo

Official Identity Card Issued to MPs/MLAs/MLCs

FACILITIES FOR PWDs & SENIOR CITIZENS

ALWAYS WFAR MASK

Ramp & Wheel Chair





Transport Facility for PwDs





Voter Assistance Booth





Signage

Special Volunteers





Priority Access to PwDs and Senior Citizens

Other facilities at Polling Station

- Separate Queues
- Drinking water
- First Aid
- Waiting Shed
- Toilet

Register Online or Verify your details at www.nvsp.in









Youtube.com/ECI







Install Voter Helpline App



Install PwD App

FINAL Voter Guide-Eng-16.indd 8 08-10-2020 17:16:13